Camera Somfy Protect + TaHoma

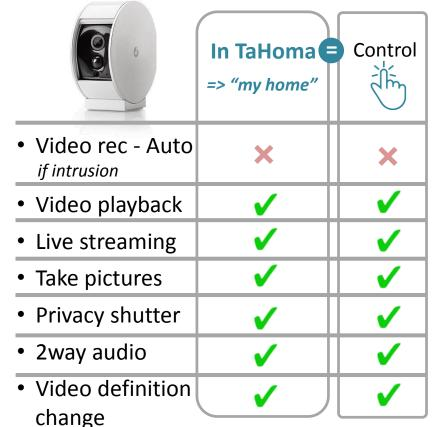


•





Indoor camera compatibility TaHoma



- Somfy Protect app is required to install the Somfy Indoor camera.
- Somfy Protect and TaHoma can have the same log-in details
- It is possible to view and control your indoor camera via the TaHoma app. Limited functionality is available via the TaHoma website – we recommend using the app instead.
- It is <u>not</u> possible to use the Somfy Indoor Camera in Agenda, Smart or Scenarios. As such the Somfy Protect Camera cannot be combined with TaHoma sensors such as movement detectors. If a TaHoma sensor detects something it cannot trigger the Camera.
- In case the Somfy Indoor camera detects movement, the user is alerted via push message by the Somfy Protect app and recording is started. This recording is also available from the TaHoma app.





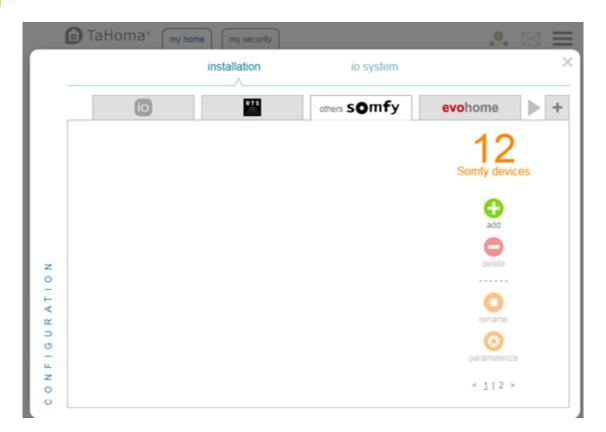
Go to Configuration







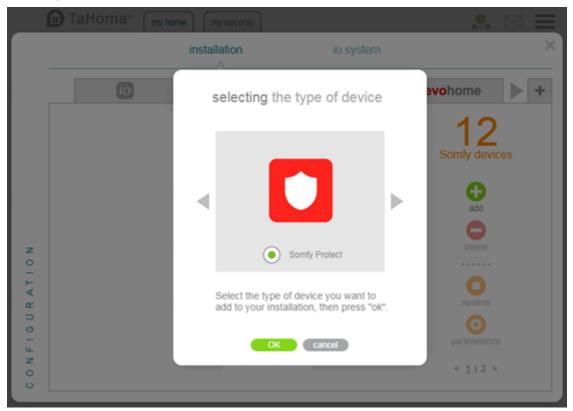
Click Add







Choose 'Somfy Protect'







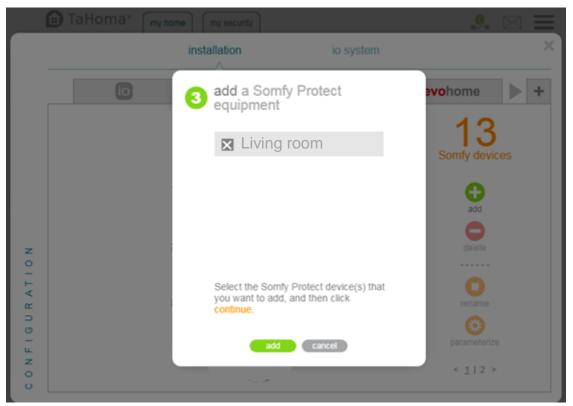
Enter login details Somfy Protect

	🗊 TaHoma*	my home my security		@	
		installation	io system		×
		add a Som equipment	fy Protect	evohome	▶ +
		Username Password		Somfy devic	es
URATION		Camera or Son Connect them t	e Alarm, Security nfy One security system. to your TaHoma box. To our Somfy Protect >>>	delete O rename	
CONFIG		contin	ue cancel	parameterize	






Select the product(s) you want to add







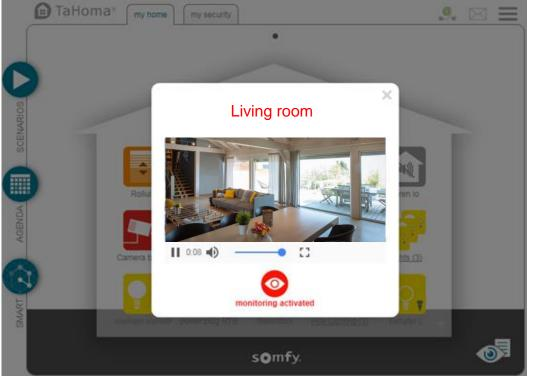
Confirmation





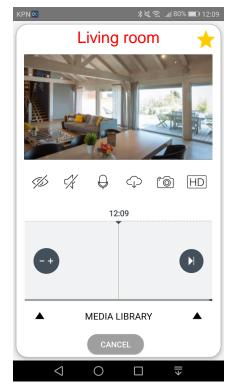


Real time viewing via Web or App



Web (limited features)

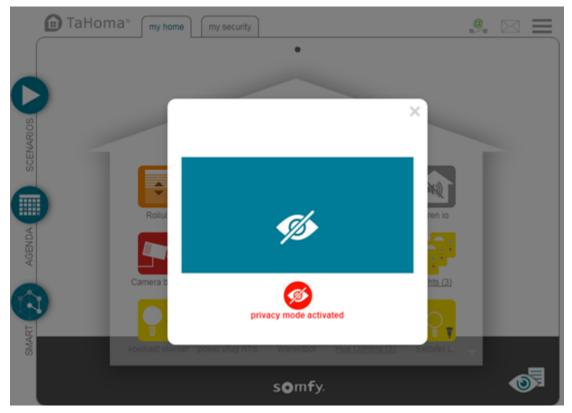
somfy.



App (additional features)



Activate/De-activate Privacy mode







Not available in SMART Programmes







Not available in MY SECURITY

Zone 1

